Acute Ischemic Stroke PSO Report

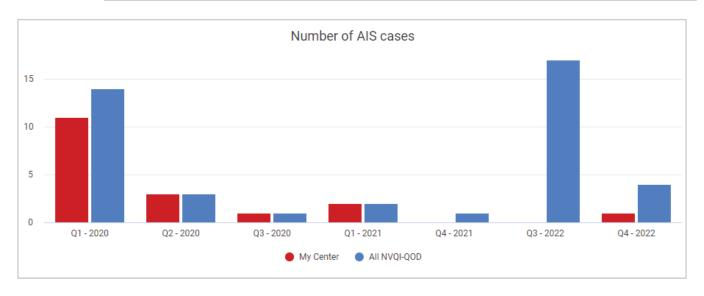
Improve patient outcomes with key benchmarking data and visualizations



NVQI-QOD's Acute Ischemic Stroke PSO Report provides key metrics to NVQI-QOD centers. The report summarizes your center's acute ischemic stroke outcomes and provides benchmarking that allows you to compare performance against other members to improve patient care.

Sample Reports	Demographics/Presentation		
	My Center	All NVQI-QOD	
Age	67.0 (17.0)	70.0 (21.0)	
Sex (F)	43.2% (16/37)	50.0% (2578/5152)	
NIHSS	16.0 (6.0)	16.0 (11.0)	
ASPECTS	8.0 (2.0)	9.0 (3.0)	

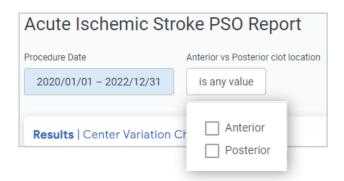
Complication Rates			
	My Center	All NVQI-QOD	
Vessel Dissection	0.0% (0/35)	0.5% (23/5010)	
Vessel Perforation	0.0% (0/35)	1.0% (51/5010)	
Early Reperfusion Hemorrhage and/or SAH/ IVH	2.9% (1/35)	17.0% (853/5010)	
Late - Infarct Transformation Hemorrhage	2.9% (1/35)	2.5% (127/5010)	
Embolization to New/Distal Territory	0.0% (0/35)	1.0% (52/5010)	
Vessel Reocclusion	2.9% (1/35)	2.1% (106/5010)	
New/Recurrent Stroke	2.9% (1/35)	2.2% (112/5010)	
Device Fracture	0.0% (0/35)	0.2% (9/5010)	
Symptomatic Intracerebral Hemorrhage (sICH)	(0/0)	25.9% (215/830)	
Groin/Access Site Complications	2.8% (1/36)	3.3% (163/4987)	
Complication(s) Required Additional Treatment	0.0% (0/1)	62.0% (134/216)	



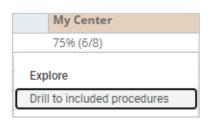
Drill-down Function

Use the drill-down feature to better understand data at the PRIMPROCID level and gain meaningful insight into key factors that affect care at your center. Reports can be downloaded in a variety of formats to enable users to sort and analyze data in the manner that best suits their center.

Drill-down Options



Filter by date range or clot location.



Drill down by clicking the numeric value for the option of interest and selecting 'Drill to included procedures.'

Scroll down the list of PRIMPROCIDs to fully display procedures included in the numerator.

